



CHAPTER 1: THE FIRST 125 YEARS.

WE'VE SEEN MANY GOALS OVER THE LAST 125 YEARS, BUT ONE STANDS ABOVE ALL THE OTHERS: CCM'S GOAL TO BE THE LEADING HOCKEY BRAND ON AND OFF THE ICE, BY WORKING DILIGENTLY TO PRODUCE INNOVATIVE PRODUCTS FOR EVERY PLAYER, AT EVERY LEVEL.

WE ARE PROUD OF OUR JOURNEY THUS FAR, BUT OUR ULTIMATE GOAL IS FOR EVERY PLAYER TO FEEL EMPOWERED IN THE LOCKER ROOM, FEEL STRONG IN THEIR GEAR, AND FEEL AT HOME ON THE ICE. WE'RE JUST GETTING STARTED.

ONTO THE NEXT CHAPTER.

WEBSITECCMHOCKEY.COM

FIND US ON
SOCIAL
MEDIA











HEAD OFFICE LOCATIONS

NORTH AMERICA CCM HOCKEY 8275 TRANS-CANADA HIGHWAY, BUREAU B110 MONTRÉAL, QUÉBEC

H4S 0B6, CANADA TEL.: (800) 636-5895 FAX: (800) 636-5751

EUROPE

CCM HOCKEY AB GÅRDSVÄGEN 13 SE 16970 SOLNA SWEDEN

TEL.: + 46 (0) 8 522 352 00 FAX: + 46 (0) 8 522 352 10 © 2024 SPORT MASKA INC. ALL RIGHTS RESERVED. CCM, TACKS, RIBCOR, EFLEX AND RELATED LOGOS ARE TRADEMARKS OF SPORT MASKA INC. MAY NOT BE REPRODUCED WITHOUT THE PRIOR WRITTEN CONSENT OF SPORTS MASKA INC.

NHL AND THE NHL SHIELD ARE REGISTERED TRADEMARKS OF THE NATIONAL HOCKEY LEAGUE. ALL NHL LOGOS AND MARKS AND TEAM LOGOS AND MARKS DEPICTED HEREIN ARE THE PROPERTY OF THE NHL AND THE RESPECTIVE TEAMS AND MAY NOT BE REPRODUCED WITHOUT THE PRIOR WRITTEN CONSENT OF NHL ENTERPRISES, L.P. © NHL 2024. ALL RIGHTS RESERVED. © PHOTOS: GETTY IMAGES.

†: THIS CATALOG MAY REFER TO THE FOLLOWING TRADEMARKS WHICH ARE OWNED BY THE COMPANIES WHOSE NAMES APPEAR AFTER THE TRADEMARK: AHL -- AMERICAN HOCKEY LEAGUE; CLARINO -- HURARAY CO. LTD.; CHL -- CANADIAN HOCKEY LEAGUE; LYCRA, SPANDEX AND SURLYN -- E.I. DUPONT DE NEMOURS AND COMPANY; ECHL -- ECHL INC.; PLAYDRY -- REEBOK INTERNATIONAL LTD; TACTEL -- INVISTA; VELCRO -- VELCRO INDUSTRIES B.V.; THINSULATE IS A TRADEMARK OF 3M, USED UNDER LICENSE IN CANADA; D30° -- DESIGN BLUE LTD.; JETSPEED -- TAYLORMADE GOLF COMPANY INC.; SIGMATEX -- SIGMATEX (UK) LIMITED; POLYGIENE -- POLYGIENE AB; FLUID INSIDE -- MIPS AB. -- ORTHOLITE ° -- ORTHOLITE.

WARNING: HOCKEY IS A DANGEROUS COLLISION SPORT. WE RECOMMEND THAT PROTECTIVE EQUIPMENT AND A CERTIFIED HELMET BE WORN AT ALL TIMES.

SPORT MASKA INC. RESERVES THE RIGHT TO CHANGE ALL PRODUCT SPECIFICATIONS AND/OR CUSTOM PROGRAMS. WHILE THE INFORMATION SHOWN IN THIS PUBLICATION WAS CORRECT AT THE TIME OF PRINTING, WE RESERVE THE RIGHT TO DISCONTINUE THE SALE OF PRODUCT OR CHANGE SPECIFICATIONS OR DESIGNS WITHOUT NOTICE OR OBLIGATION. COPYRIGHT © SPORT MASKA INC. 2024. ALL RIGHTS RESERVED. PRINTED IN CANADA.

TABLE OF CONTENTS

TOTAL CUSTOM AXIS XF

| PADS OPTIONS | 3-4 |
|-----------------|-----|
| GLOVE OPTIONS | 4 |
| RIOCKER OPTIONS | Δ |

TOTAL CUSTOM EFLEX 6

| PADS OPTIONS | 5-6 |
|-----------------|-----|
| GLOVE OPTIONS | 6 |
| RIOCKER OPTIONS | 6 |

TOTAL CUSTOM PRO AXIS XF

| PADS OPTIONS | 7-10 |
|-----------------|------|
| GLOVE OPTIONS | 11 |
| BLOCKER OPTIONS | 12 |

TOTAL CUSTOM PRO EFLEX 6

| PADS OPTIONS | 13-16 |
|-----------------|-------|
| GLOVE OPTIONS | 17 |
| BLOCKER OPTIONS | 18 |

CCM XF PRO STICK

| OPTIONS19 | -2 |) | (| , |
|-----------|----|---|---|---|
|-----------|----|---|---|---|

GOALIE FIT GUIDE

PROGRAMS

TOTAL CUSTOM







- Built from our standard construction with performance-focused design and features.
- Multiple color options across Speedskin + select Emboss and Solid colors.
- Key spec categories to help you play at your best.
- Available in Senior & Intermediate.

TOTAL CUSTOM PRO





- Pro-spec design, including inner gusset NHL lacing on the pads, and Pro-spec options.
- All color options available across Speedskin, Emboss and Solid materials.
- Extensive spec categories, including Pro options to dial in your game.
- Available in Senior-only, with added sizing options.

TOTAL CUSTOM ALL OUT







- UV Printed Graphic on the face of your pads, glove and blocker
- Pro-Spec design, including inner gusset NHL lacing on the pads, and Pro-spec options.
- Material zones available in Speedskin, Emboss and Solid
- Extensive spec categories, including Pro options to dial in your game.
- Available in Senior-only, with added sizing options.













AXIS XF PADS



MAXIMIZE YOUR POWER AND SPEED WITH PADS BUILTFOR EVEN FASTER CROSS-CREASE MOVEMENTS AND EVEN GREATER PUCK REDIRECTION POP. BUILT WITH BUTTERFLY AND STANCE BIOMECHANICS AT THE FOREFRONT, THE AXIS XF PADS ARE ENGINEERED TO AMPLIFY YOUR PERFORMANCE WHILE MAINTAINING THE BALANCE, STABILITY AND ON-ICE SEAL YOU NEED TO HONE YOUR CRAFT.

ECH 001

SPEED CHANNEL

THIS NEW INNER SLIDING DESIGN FEATURES AN INSET TAPERED ZONE THAT IS PROVEN TO REDUCE FRICTION AND ENHANCE SLIDING, AND COMPLIMENTED BY BALANCED LANDING SURFACE TO MAINTAIN A STABLE BUTTERFLY STANCE AND MOVEMENT SEQUENCE.

TECH 002

LITEXCORE WITH INFINITE POWER REBOUND (IPR)

LIGHTWEIGHT CORE CONSTRUCTION WITH A STIFF PROFILE AND NEW HIGHLY RESPONSIVE FACE FOAM FOR YOU TO DIRECT PUCKS OUT WITH EFFORTLESS POWER.



TECH OO:

DRS PRO DYNAMIC RESPONSE SYSTEM

FEATURING A ONE-PIECE LANDING ZONE AND HYPER ABSORBENT KNEE STACK CONSTRUCTION FOR ENHANCED PROTECTION FROM REPEATED IMPACT, DRS PRO GIVES YOU THE ABILITY TO UNLEASH YOUR POWERFUL CROSS CREASE MOVEMENTS WITH GREATER SEAL, STABILITY AND SLIDABILITY THAN EVER BEFORE.





AXIS XF GLOVE

BUILT FOR MAXIMIZED RESPONSIVENESS AND ENHANCED CLOSURE, THE DYNAMIC STRAPPING, LIGHTWEIGHT FEEL AND PERSONALIZED FIT OF THE AXIS XF ARE COMPLIMENTED BY OUR BEST GAME-READY GLOVE YET. WITH AN UPGRADED OUTER BACKHAND AND CUFF PLUS AN OPTIMIZED FINGER FIT SYSTEM, THIS GLOVE IS READY TO TRACK DOWN EVERY PUCK THAT COMES ITS WAY.

TECH 001

FLEXMOTION

NEW BACKHAND DESIGN BUILT FOR SMOOTHER OPENING AND CLOSING MOVEMENTS, WITH A NEW CUFF DESIGN FOR ADDED MOBILITY TO COMPLIMENT ANY HAND POSITION.

TECH 002

CROSS FORM STRAP + FORM FIT FINGERS

MAXIMUM RANGE OF MOTION AND RESPONSIVENESS WITH ADDED ADJUSTABILITY FOR A MORE PERSONALIZED FIT AND FEEL.





AXIS XF BLOCKER

WE KNOW YOU'RE MASTERING THE CRAFT OF BOTH PUNCHING OUT AND PLAYING PUCKS WITH POWER AND PRECISION, AND WITH ITS LIGHTWEIGHT STRENGTH AND MOBILE PROTECTION THE AXIS XF BLOCKER WILL HELP YOU GET THERE. BLOCKER BOARD, SIDEWALL, FINGER PROTECTION AND CUFF – ALL RE-ENGINEERED FOR YOU TO TAKE YOUR GAME TO THE NEXT LEVEL.

TECH 001

LITEXCORETM

INCREDIBLY LIGHTWEIGHT WITH ADDED STIFFNESS FOR ADDED POWERFUL POP.

TECH 002

ERGOMONIC PROTECTION AND PALM

DESIGNED FOR OPTIMAL FIT AND PROTECTION WITH ADDED MOBILITY TO REACT TO A SHOT OR SHIFT TO YOUR PUCK-PLAYING PROWESS.



TOTAL CUSTOM AXIS XF



TOE ARRANGEMENT OPTIONS





OFFSET HD TOE BRIDGE WITH SKATE LACE

FACE FOAM OPTIONS (REBOUND)



MAXREBOUND+ TECHNOLOGY (X-STIFF)



INFINITE POWER REBOUND (STOCK OPTION)

BOOT STRAP OPTIONS

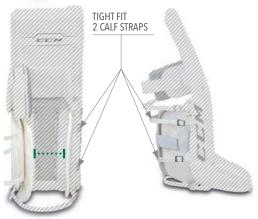


KNEE STRAP OPTIONS

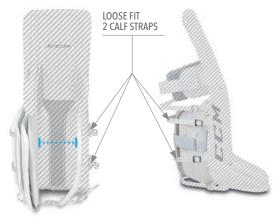


INNER CHANNEL / LEG CHANNEL OPTIONS














PALM MATERIAL





(STOCK OPTION)







CUFF / THUMB OPTIONS



591 ONE-PIECE STOCK OPTION



590 ONE-PIECE





PALM MATERIAL OPTIONS





TOTAL CUSTOM EFLEX 6



TOE ARRANGEMENT OPTIONS



HD TOE BRIDGE WITH BUNGEE LACE

(STOCK OPTION)



PU TOE BRIDGE WITH SKATE LACE

FACE FOAM OPTIONS (REBOUND)



CONTROL

DAMPENS REBOUNDS IN TIGHT, DIRECTS REBOUND OUT ON HARDER SHOTS



MAX REBULNO

MAXIMIZED REBOUNDS OFF OF EVERY SHOT

BOOT STRAP OPTIONS



KNEE STRAP OPTIONS

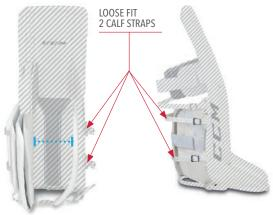


INNER CHANNEL / LEG CHANNEL OPTIONS









FLEX OPTIONS



PRE-CURVED SINGLE BREAK CORE NO BREAK OUTER



PALM MATERIAL



AX SUEDE SUREGRIP GREY STOCK OPTION



AX SUEDE BEIGE

"T" POCKET OPTIONS





CUFF / THUMB OPTIONS



(STOCK OPTION)



580 ANGLE



590 ANGLE



600 ANGLE

PALM MATERIAL OPTIONS



GREY PALM WITH SUREGRIP OVERLAY



GREY PALM WITH BLACK OVERLAY

STOCK OPTION

TOTAL CUSTOM PRO AXIS XF PADS PRO



- Pro-Spec design, including inner gusset NHL lacing on the pads, and Pro-spec options
- All color options available across Speedskin, Emboss and Solid materials
- Extensive spec categories, including Pro options to dial in your game
- Available in Senior-only, with added sizing options
- Axis XF Pro logos



FLEX OPTIONS

FLEX OPTIONS OPTIMIZE INTERNAL AND EXTERNAL FLEX POINTS THAT CAN PROVIDE MAXIMUM COVERAGE BASED ON THE WIDTH OF YOUR BUTTERFLY AND DESIRED FLEXIBILITY ABOVE THE KNEE.



KNEE STRAP OPTIONS

THE BEST KNEE STRAP OPTION WILL ALLOW PROPER ROTATION OF THE KNEE IN THE KNEE CRADLE. THE SIZE OF KNEE PROTECTOR THAT THE GOALIE IS WEARING WILL DETERMINE WHETHER THE KNEE STRAP SHOULD BE AT THE KNEE OR BELOW THE KNEE FOR INCREASED RANGE OF MOTION.



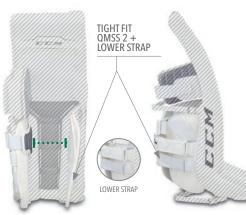
LEG CHANNEL OPTIONS PROVIDE GOALIES WITH THE ABILITY TO CUSTOMIZE THEIR FIT. A TIGHT FIT IS DESIGNED TO PROVIDE A SECURE FEEL OF THE PAD CENTERED ON THE LEG. GOALIES WITH LESS FLEXIBILITY PREFER A LOOSE FIT AND OPEN LEG CHANNEL, WHICH PROVIDE MORE ROOM FOR THE KNEE AND CALF TO POSITION CLOSER TO THE INSIDE EDGE.



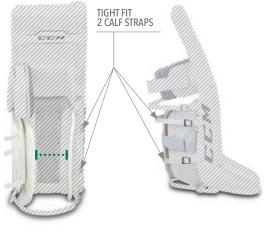


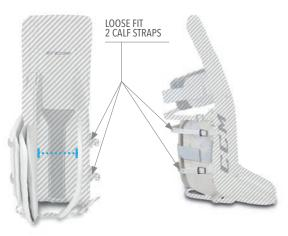
















8



SOFT FOAM WITH KNEE WRAP



RECESSED FOAM NO WRAP



RECESSED FOAM WITH REMOVABLE KNEE WRAP

STOCK OPTION

THIGH PROTECTOR TAB



NO LACE TAB STOCK OPTION



3D GRIP STOCK OPTION

FACE FOAM OPTIONS (REBOUND)



INFINITE POWER REBOUND (STOCK OPTION)



LACE TAB





STOCK OPTION



MAXREBOUND+ TECHNOLOGY (X-STIFF)



TOE ARRANGEMENT OPTIONS



OFFSET HD TOE BRIDGE WITH SKATE LACE



PU TOE BRIDGE 3-HOLE WITH HYBRID ELASTIC / SKATE LACE



HYBRID ELASTIC / SKATE LACE





CENTERED HD TOE BRIDGE WITH SKATE LACE



HD WIDE SCREWED IN TOE BRIDGE WITH SKATE LACE



AXIS XF GLOVE

PALM MATERIAL OPTIONS





| CUFF / THUMB OPTIONS





580 ONE-PIECE



590 ONE-PIECE



600 ONE-PIECE

"T" POCKET OPTIONS





CCM

AXIS XF BLOCKER

PALM MATERIAL OPTIONS



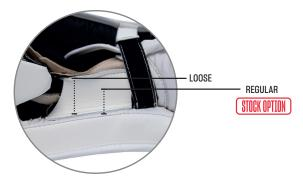
GREY PALM WITH SUREGRIP OVERLAY



GREY PALM WITH BLACK OVERLAY

(STOCK OPTION)

HAND FIT OPTIONS







TOTAL CUSTOM PRO





- Pro-Spec design, including inner gusset NHL lacing on the pads, and Pro-spec options
- All color options available across Speedskin, Emboss and Solid materials
- Extensive spec categories, including Pro options to dial in your game
- Available in Senior-only, with added sizing options

TOTAL CUSTOM PRO



KNEE CRADLE OPTIONS

KNEE CRADLE OPTIONS ARE BASED ON THE TYPE OF KNEE PROTECTOR YOU WEAR AND HOW MUCH ROOM IS NEEDED TO TRANSITION FROM THE CENTER OF THE GOAL PAD INTO THE KNEE RAISER TO CREATE A SOLID SEAL TO THE ICE.



SOFT FOAM WITH KNEE WRAP



SOFT SUPER TIGHT FIT



RECESSED FOAM NO WRAP



RECESSED FOAM WITH KNEE REMOVABLE WRAP



TOE ARRANGEMENT OPTIONS





PUTOE BRIDGE 3-HOLE WITH SKATE LACE



HD TOE BRIDGE WITH SKATE LACE



HD WIDE SCREWED IN TOE BRIDGE WITH SKATE LACE

FLEX OPTIONS

FLEX OPTIONS OPTIMIZE INTERNAL AND EXTERNAL FLEX POINTS THAT CAN PROVIDE MAXIMUM COVERAGE BASED ON THE WIDTH OF YOUR BUTTERFLY AND DESIRED FLEXIBILITY ABOVE THE KNEE.



PRE-CURVED SINGLE BREAK CORE NO BREAK OUTER

PRE-CURVED NO BREAK CORE NO BREAK OUTER



PRE-CURVED SINGLE BREAK CORE SINGLE BREAK OUTER

(STOCK OPTION)



PRE-CURVED DOUBLE BREAK CORE SINGLE BREAK OUTER







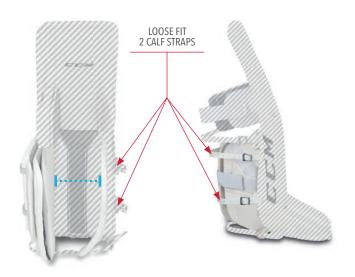












FACE FOAM OPTIONS (REBOUND)



DAMPENS REBOUNDS IN TIGHT, DIRECTS REBOUND OUT ON HARDER SHOTS

STOCK OPTION



MAXIMIZED REBOUNDS OFF OF EVERY SHOT

THIGH PROTECTOR ATTACHMENT



NO LACE TAB STOCK OPTION



LACE TAB

KNEE STRAP OPTIONS

THE BEST LEG STRAP OPTION MATCHES THE FLEXIBILITY OF THE GOAL PAD FROM THE KNEE UP. A DOUBLE BREAK CORE WORKS WELL WITH STRAPS ABOVE THE KNEE. A STIFFER SINGLE BREAK CORE WORKS WELL WITH LEG STRAPS AT OR BELOW THE KNEE.



LEG & BOOT CHANNEL OPTIONS



DEEP SOFT



DEEP STIFF



DEEP ULTRA SOFT

UNDER HEEL

BEHIND HEEL

NO STRAP STOCK OPTION



EFLEX 6 GLOVE

PALM MATERIAL





CUFF / THUMB OPTIONS









581 ANGLE

STOCK OPTION





600 ANGLE

"T" POCKET OPTIONS





EFLEX 6 BLOCKER

PALM MATERIAL OPTIONS



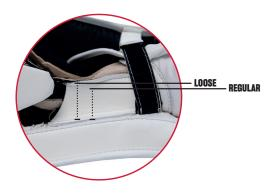
GREY PALM WITH SUREGRIP OVERLAY



GREY PALM WITH BLACK OVERLAY

STOCK OPTION

HAND FIT OPTIONS











SHOULDER OPTIONS



BLADE OPTIONS



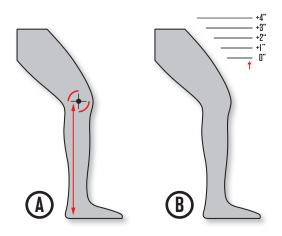
GRIP OPTIONS



GOALIE FIT GUIDE

GOALIE LEG PAD

- Measure the distance from the floor (bare foot) to the middle of the knee cap, straight up, knee slightly bent.
- 2. Take the height of the goalie.
- 3. Look at the chart and try size accordingly.
- 4. Thigh rise sizing are based off goalie's personal preference.



| | DADE | | | | | | | | | | | PAD : | SIZE | - IN | | | | | | | | | | |
|----|-----------------------------------|-----------------|--------------|--------------|--------------|-------------------|--------------|-------------------|-------------------|-------------------|-------------------|-------------------|--------------|--------------|-------------------|--------------|--------------|-------------------|-------------------|--------------|--------------|--------------|--------------|-------------------|
| | PADS | 20" | 21" | 22" | 23" | 24" | 26" | 28" | 29" | 30" | 31" | 31" | 32" | 32" | 33" | 33" | 34" | 34" | 35" | 35" | 36" | 36" | 37" | 37" |
| | GOALIE'S HEIGHT (M) | 1m17 | 1m22 | 1m27 | 1m32 | 1m42 | 1m47 | 1m52 | 1m57 | 1m63 | 1m68 | 1m70 | 1m73 | 1m75 | 1m78 | 1m80 | 1m83 | 1m85 | 1m88 | 1m91 | 1m93 | 1m96 | 1m98 | 2m00 |
| | GOALIE'S HEIGHT (FT) | 3′10″ | 4′0″ | 4'2" | 4'4" | 4'8" | 4′10″ | 5′0″ | 5′2″ | 5′4″ | 5′6″ | 5'7" | 5′8″ | 5′9″ | 5′10″ | 5′11″ | 6'0" | 6'1" | 6'2" | 6'3" | 6'4" | 6'5" | 6'6" | 6'7" |
| | FLOOR TO KNEE Measurement (CM) | 33.0 or less | 33.0 34.3 | 34.3 35.6 | 35.6 36.8 | 38.1 39.4 | 39.4 40.6 | 40.6 41.9 | 41.9 43.2 | 43.2 44.5 | 44.5 45.7 | 45.7 47 | 47 48.3 | 48.3 49.5 | 49.5 50.8 | 50.8 52.1 | 52.1 53.3 | 53.3 54.6 | 54.6 55.9 | 55.9 57.2 | 57.2 58.4 | 58.4 59.7 | 59.7 61 | 61 62.2 |
| A | FLOOR TO KNEE MEASUREMENT (IN) | 13" or less | 13" 13.5" | 13.5" 14" | 14" 14.5" | 15" - 15.5" | 15.5" 16" | 16" - 16.5" | 16.5" - 17" | 17" - 17.5" | 17.5" - 18" | 18" - 18.5" | 18.5" 19" | 19" 19.5" | 19.5" - 20" | 20" 20.5" | 20.5" | 21" - 21.5" | 21.5" - 22" | 22" 22.5" | 22.5" | 23" 23.5" | 23.5" | 24" - 24.5" |
| | | | | | | | | | | | | 0" .+0.5" | 9.5" 10" | 9.5" 10" | 10" 10.5" | 10" 10.5" | 10.5" | 10.5" | 11" 11.5" | 11" 11.5" | 11.5" 12" | 11.5" | 12" 12.5" | 12" 12.5" |
| | | | | | | | | | | | | .+1.0" | 10.5" | 10.5" | 11" | 11" | 11.5" | 11.5" | 12" | 12" | 12.5" | 12.5" | 13" | 13" |
| ۲ | ` | | | THIGH RI | GE MEVGII | DEMENT | | | | | | .+1.5" | 11" | 11" | 11.5" | 11.5" | 12" | 12" | 12.5" | 12.5" | 13" | 13" | 13.5" | 13.5" |
| (B |) | | | | THE KNEE | | | | | | | .+2.0" | 11.5" 12" | 11.5" | 12" 12.5" | 12" | 12.5" | 12.5" | 13" | 13" | 13.5" | 13.5" | 14" | 14" |
| | | | | | (+IN) | | | | | | | .+2.5 | 12.5" | 12.5" | 13" | 13" | 13.5" | 13.5" | 13.5" | 13.5 | 14.5" | 14.5" | 14.5" 15" | 14.5" |
| | | | | | | | | | | | | .+3.5" | 13" | 13" | 13.5" | 13.5" | 14" | 14" | 14.5" | 14.5" | 15" | 15" | 15.5" | 15.5" |
| | | | | | | | | | | | | .+4.0" | 13.5" | 13.5" | 14" | 14" | 14.5" | 14.5" | 15" | 15" | 15.5″ | 15.5" | 16" | 16" |

GOALIE GLOVE

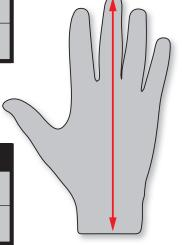
Measure the distance from the middle finger tip to the bottom of your palm.

| GLOVE | SENIOR | INTERMEDIATE | JUNIOR | YOUTH |
|-------------------|-----------|--------------|-------------|-------------|
| HAND SIZE (CM) | 18 - 21.5 | 15 - 18 | 14 - 16.5 | 11.5 - 14 |
| HAND SIZE (IN) | 7" - 8.5" | 6" - 7" | 5.5" - 6.5" | 4.5" - 5.5" |

GOALIE BLOCKER

Measure the distance from the middle finger tip to the bottom of your palm.

| BLOCKER | SENIOR | INTERMEDIATE | JUNIOR | YOUTH |
|-------------------|-----------|--------------|-------------|-------------|
| HAND SIZE (CM) | 18 - 21.5 | 15 - 18 | 14 - 16.5 | 11.5 - 14 |
| HAND SIZE (IN) | 7" - 8.5" | 6" - 7" | 5.5" - 6.5" | 4.5" - 5.5" |



GOALIE ARM & BODY

Measure the distance from wrist to wrist.

| ARM & | | CCM | I PRO | | EFLEX 6 | | | | | | | EFLEX 6.9 | | | | | | EFLEX 6.5 | | |
|-------------------------|-------------------|-------------------|--------------------|-----------------|---------------|--------------|-------------------|--------------------|--------------------|-------------------|---------------|---------------|-------------------|-------------------|--------------------|--------------------|--------------|-------------------|---------------|--|
| BODY | FIT 1 SR | FIT2 SR | FIT3 SR | FIT4 SR | M INT | L INT | S SR | M SR | L SR | XL SR | S INT | M INT | L INT | S SR | M SR | L SR | XL SR | S/M JR | L/XL JR | |
| GOALIE'S HEIGHT (CM) | 163 173 | 173 183 | 183 191 | 191+ | 155 160 | 160 165 | 165 173 | 173 180 | 180 191 | 191+ | 147 155 | 155 160 | 160 165 | 165 173 | 173 180 | 180 191 | 191+ | 122 135 | 135 147 | |
| GOALIE'S HEIGHT (FT) | 5'4" - 5'8" | 5′8″ - 6′0″ | 5′11″ - 6′3″ | 6′3″+ | 5′1″ 5′3″ | 5'3" 5'5" | 5′5″ - 5′8″ | 5′8″ - 5′11″ | 5′11″ - 6′3″ | 6′3″+ | 4'10" 5'1" | 5′1″ 5′3″ | 5′3″ - 5′5″ | 5′5″ - 5′8″ | 5′8″ - 5′11″ | 5′11″ - 6′3″ | 6'3"+ | 4′0″ - 4′5″ | 4′5″ 4′10″ | |
| MIN ARM SPAN (CM) | 138 145 | 138 - 145 | 145 157 | 157 - 166 | 122 129 | 129 135 | 135 141 | 141 147 | 147 156 | 156 164 | 114 122 | 122 129 | 129 135 | 135 141 | 141 - 147 | 147 156 | 156 164 | 96 105 | 105 114 | |
| MIN ARM SPAN (IN) | 54.5 57 | 54.5 - 57 | 57 62 | 62 65.5 | 48 - 51 | 51 53 | 53 55.5 | 55.5 58 | 58 61.5 | 61.5 - 64.5 | 45 48 | 48 - 51 | 51 53 | 53 55.5 | 55.5 - 58 | 58 61.5 | 61.5 64.5 | 38 41.5 | 41.5 45 | |

GOALIE PANT

Measure the waist circumference along with the distance from your waist to the knee

| PANTS | | SEN | IOR | | IN | TERMEDIA | TE | | YOUTH | | |
|---------------------|-----------------|---------------------|-----------------|----------------|-----------------|---------------------|-----------------|-----------------|-----------------|-----------------|---------------|
| PANIO | S | M | L | XL | S | M | L | S/M | L/XL | OSFA | OSFA |
| WAIST (CM) | 71 81 | 81 - 92 | 86 97 | 97 107 | 69 74 | 71 76 | 74 79 | 61 - 69 | 59 - 64 | 56 - 61 | 51 - 56 |
| WAIST (IN) | 28" 32" | 32" - 36" | 34" - 38" | 38" 42" | 27" - 29" | 28" - 30" | 29" - 31" | 24" - 27" | 23" - 25" | 22" - 24" | 20" 22" |
| HIP TO KNEE (CM) | 38 - 40 | 39 - 41 | 40 43 | 42 44 | 36 38 | 37 39 | 38 - 40 | 34 36 | 35 37 | 36 38 | 34 |
| HIP TO KNEE (IN) | 15" - 16" | 15.5" - 16.5" | 16" - 17" | 16.5" 17.5" | 14" - 15" | 14.5" - 15.5" | 15" - 16" | 13" 14" | 13.5" 14.5" | 14" - 15" | 13" |

